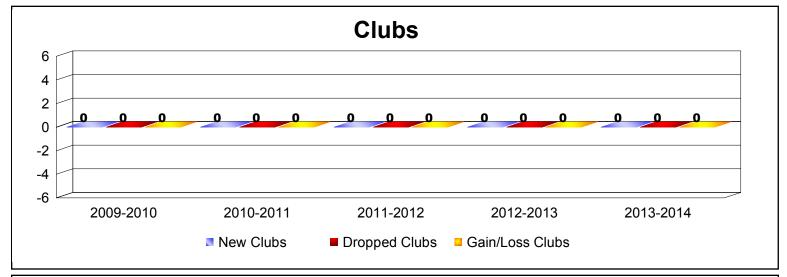
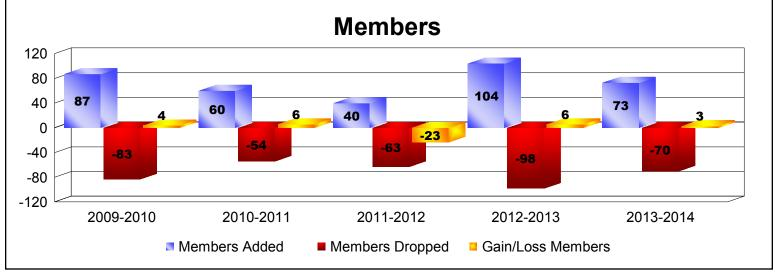
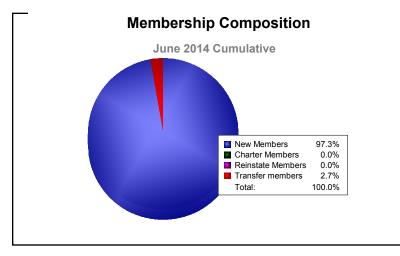
District 104 K

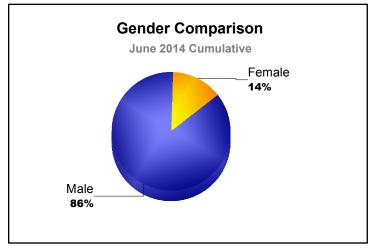
As of June 2014 Cumulative

Year	New Clubs	Dropped Clubs	Gain/ Loss Clubs	New Members	Charter Members	Reinstate Members	Transfer Members	Total Member Added	Total Members Dropped	Gain/ Loss Members
2009-2010	0	0	0	83	0	0	4	87	-83	4
2010-2011	0	0	0	58	0	1	1	60	-54	6
2011-2012	0	0	0	34	0	0	6	40	-63	-23
2012-2013	0	0	0	101	0	0	3	104	-98	6
2013-2014	0	0	0	71	0	0	2	73	-70	3
Average	0	0	0	69	0	0	3	73	-74	-1









MBR0065 Page 1 of 1 9/2/2014 12:29:30PM